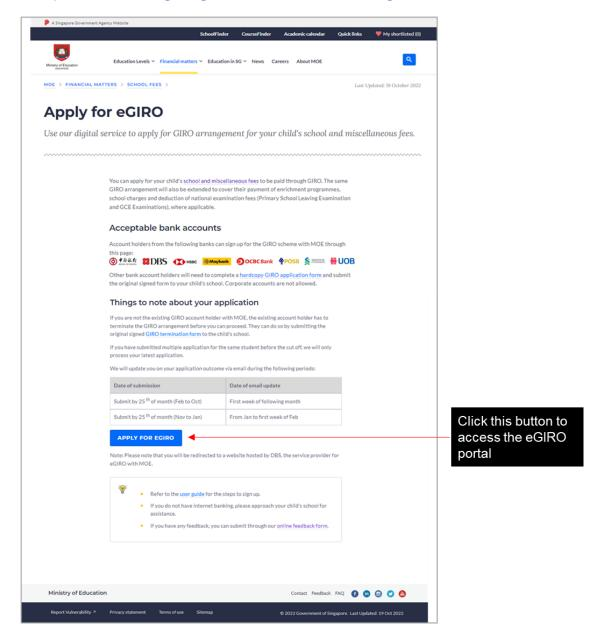
User guide for eGIRO application

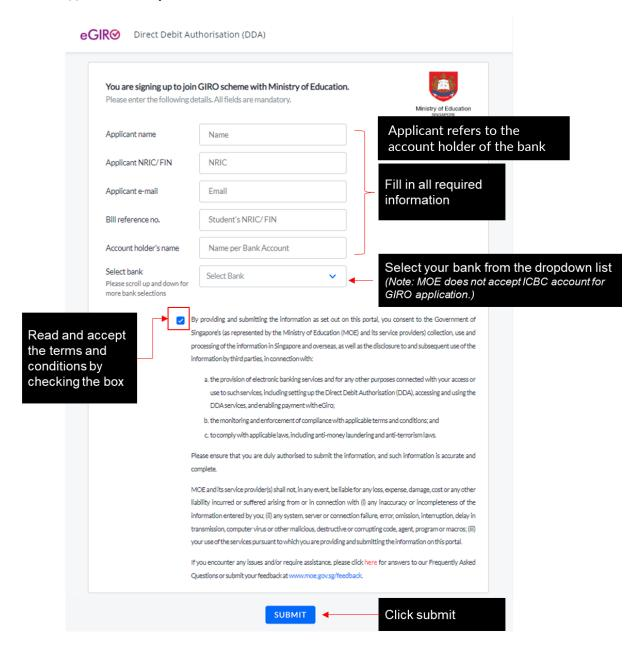
1 Accessing the eGIRO portal

(https://www.moe.gov.sg/financial-matters/fees/egiro)



2 Steps to sign up in the eGIRO portal

(i) Fill in your details

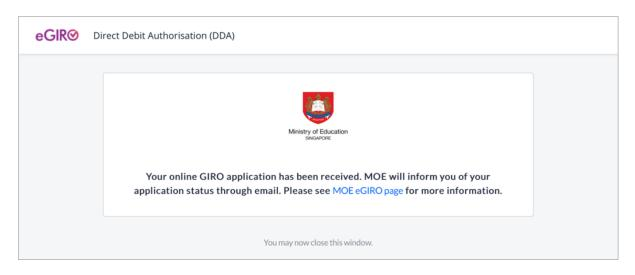


- (ii) You will then be directed to your internet banking portal.
- (iii) Follow the instructions within to complete the application.

Note:

- Only eligible accounts will be available for selection in this application.
- CDA account, joint account with 2 signatories and corporate account are not accepted.

(iv) You will see the following message if your submission is successful.



(v) If you see the following message or other error message, your submission is unsuccessful. Please access the eGIRO portal again (https://www.moe.gov.sg/financial-matters/fees/egiro) and try to submit a fresh application.

